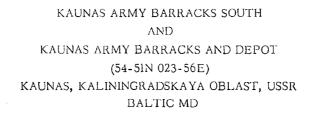
HR70-14	TOR SECRET	
Copy108		TCS 80149/65
7 Pages		February 1965
	PHOTOGRAPHIC INTERPRETATION REPORT	
SOVIET	MILITARY ORDER O	F BATTLE
	BALTIC MD	
	DALIC MD	
APPROVED FOR RELEASE-HISTORICAL		
COLLECTION DIVISION-HR70-14 DATE: 05-10-2012		
DATE: 05-10-2012	HTELLICENCE STER	
	ATT TO THE PARTY OF THE PARTY O	
	CIA DIA	
Handle	Via TALENT - KEYHOLE	Control Only
Hundre		
/,	WARNING	
	ains classified information affecting the national security of	the United States within the
nis accument cont meaning of the espi or the revelation o prejudicial to the	ans classified information affecting the horizonal section you onage laws U. S. Code Title 18, Sections 793 and 794. The I its contents in any manner to an unauthorized person, as lafety or interest of the United States or for the benefit of	law prohibits its transmission well as its use in any manner
detriment of the Un receive TALENT-K TALENT regulation	ited States. It is to be seen only by personnel especially in EYHOLE information. Its security must be maintained in ac	idoctrinated and authorized to
N.	ATIONAL PHOTOGRAPHIC INTERPRETATION	CENTER
This document cont meaning of the espi or the revelation o prejudicial to the s detriment of the Un receive TALENT.K TALENT regulation N.		
	TOR SECRET	e e entre
		en de la companya de

Handle Via TALENT-KEYHOLE Control System Only

TCS-80149/65



SECRET CHESS RUFF

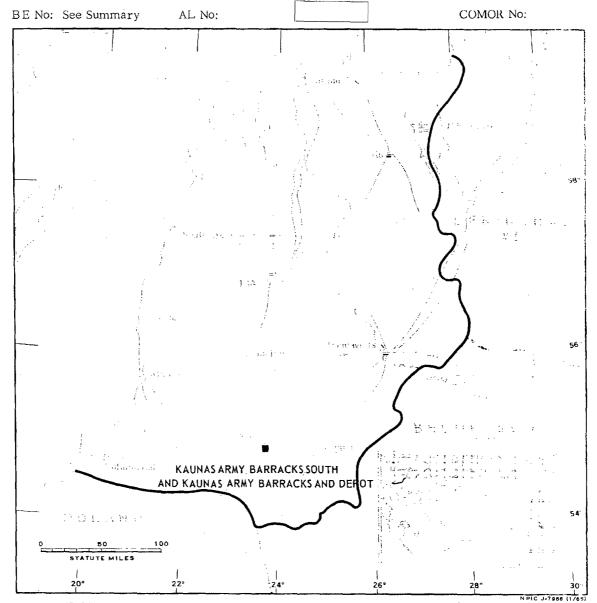


FIGURE 1. LOCATION OF KAUNAS ARMY BARRACKS SOUTH AND KAUNAS ARMY BARRACKS AND DEPOT.

- 2 -

TOP

SECRET CHESS RUFF

Hondle Via TALENT-KEYHOLE Control System Only Handle Via TALENT-KEYHOLE Control System Only

## PREFACE

This report is one in a series on Soviet Ground Force and Logistic installations being prepared for a DIA/CIA Panel. The series is being coordinated, published and disseminated by NPIC. The photographic analysis is being performed by the NPIC Photographic Analysis Group, the CIA Photographic Intelligence Division (NPIC), and the Production Center 1P1a (DIA). The photographic analysis for this particular report was performed by the Production Center 1P1a.

In the interest of uniformity, the titles and letter designators for the facilities observed at these installations are identical with those appearing in the project requirement. When a specific facility is not observed both its title and letter designator are omitted in the report.

Titles and letter designators for the various facilities are as follows: (A) railroad service, (B) road service, (C) landing strips, (D) administrative and troop housing areas, (E) storage areas, (F) ammunition storage areas, (G) POL storage areas, (II) other buildings and facilities, (J) equipment storage/maintenance areas, (K) athletic fields, (L) small arms firing ranges, (M) driver training areas, (N) tank/ assault gun firing ranges, (P) flat trajectory firing ranges, (Q) artillery emplacements (batteries), (R) infantry or combined arms field training areas or courses, (S) special training facilities, (T) unidentified facilities or tracking activity.

ECRET CHESS RUFF

- 1 -

Handle Via TALENT-KEYHOLE Control System Only

# TOP SECRET CHESS RUFF

Handle Via TALENT-KEYHOLE Control System Only

TCS-80149/65



FIGURE 2, KAUNAS ARMY BARRACKS SOUTH AND KAUNAS ARMY BARRACKS AND DEPOT, USSR, JUNE 1964.

- 3 -



Handle Via TALENT-KEYHOLE Control System Only Handlo Via TALENT-KEYHOLE Control System Only TOR SECRET CHESS RUFF

TCS-80149/65

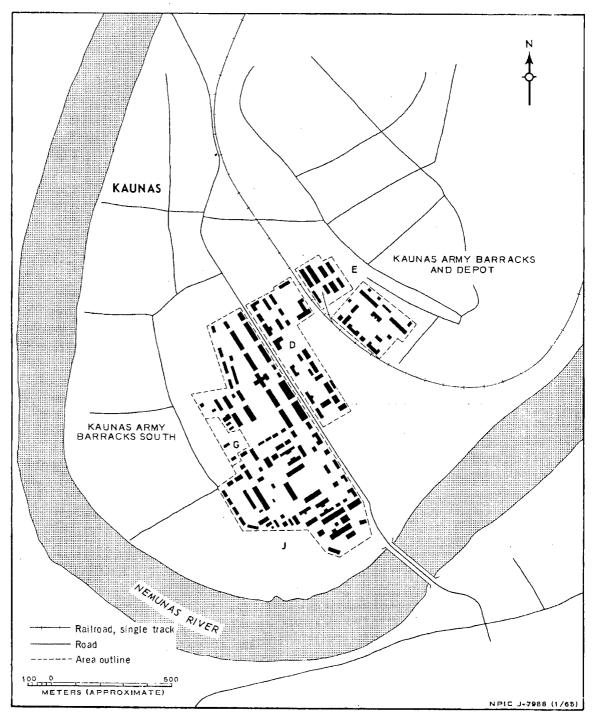


FIGURE 3. KAUNAS ARMY BARRACKS SOUTH AND KAUNAS ARMY BARRACKS AND DEPOT. Sketch compiled from Mission June 1964.

- 5 -



Handle Via TALENT-KEYHOLE Control System Only Handle Via TALENT-KEYHOLE Control System Only

TCS-80149/65

No of Buildings	Dimensions (ft)	No of Buildings	Dimensions (ft)
2	330 x 55	1	
1	265 x 80	3	100 x 55
1	210 x 80	2	100 x 45
1	185 x 45		90 x 55
1	180 x 45	1	90 x 50
1	170 x 35	1	90 x 30
1.	165 x 55	1*	90 x 25
2	155 x 55		85 x 45
1	155 x 40		80 x 60
1	145 x 60		80 x 55
1	140 x 40	ll î.	80 x 50
1.	130 x 35	1*	80 x 35
1	130 x 20	ll î	70 x 65
· 1	120 x 60	2	65 x 45
1	120 x 35	1	65 x 35
3	110 x 55	4**	60 x 30
1	110 x 35		55 n 50

Table 1. Vehicle Maintenance and Storage Buildings

\* Building new since July 1956.

\*\* One building moved since July 1956.

### Equipment Storage/Maintenance Areas

Area J now contains 4 multistory administration buildings, 2 administration buildings, 22 multistory barracks, 4 barracks, 19 storage buildings, and 44 vehicle maintenance and storage buildings. Dimensions of the vehicle maintenance and storage buildings are given in Table 1. This area has been changed significantly since July 1956: 5 storage buildings and 2 vehicle maintenance and storage buildings have been constructed; 1 barracks and 1 storage building have been extended; 2 administration buildings, 3 barracks, and 4 storage buildings have been removed; and 1 of the vehicle maintenance and storage buildings has been moved.

Handle Via TALENT-KEYHOLE Control System Only

## TOP SECRET CHESS RUFF

# TOP SECRET CHESS RUFF

Handle Via TALENT-KEYHOLE Control System Only

TCS-80149/65

REFERENCES

PHOTOGRAPHY

#### MAPS OR CHARTS

US Air Target Chart, Series 200, Sheet 0168-7A, 2d ed, Oct 62 (SECRET)

US Air Target Chart, Series 25, Sheet 0168-9999-0-25MA, 1st ed, Apr 56 (SECRET)

#### DOCUMENTS

Army. Spir 15-58, Area Study Lithuania SSR, USSR, May 58 (TOP SECRET CHESS)

Army. Spir 8-57, Ground Forces Activity, Kaunas, USSR, Feb 57 (TOP SECRET CHESS)

#### REQUIREMENT

DIAAP-1-15-64 (partial answer)

#### NPIC PROJECT

11904/64

- 7 -

Handle Vio TALENT-KEYHOLE Control System Only

## TOP SECRET CHESS RUFF



